Ice Art

Junior River Ranger Activity





Create a riverside gallery by decorating trees with ice art.



What you will need

- Tiny, beautiful objects gathered from nature (from your garden, a park or other green space)
- An ice cube tray
- Twine (which biodegrades)

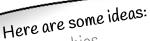












- Rosehips
- Flower petals
- Berries
- Acorns
- Seed heads
- Small flowers
 - Interesting leaves

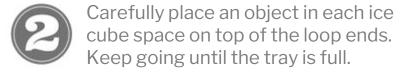


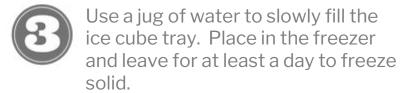


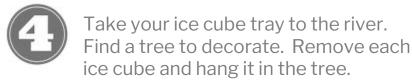















Top tip:

The best time of year to do this is the winter. The bare trees are in need of some glamour and your decorations will really stand out. The colder weather will ensure your decorations last longer.







